

International Journal of Engineering & Technology

Website: www.sciencepubco.com/index.php/IJET

Research Paper



Smart dustbin based on IOT

L. Navya Teja¹*, Md. Muthaharunnisa¹, K. Bharathi², P. Gopi Krishna²

 ¹ U.G Students, Dept. of E.C.S.E Koneru Lakshmaiah Education Foundation, Vaddeswaram, Guntur, Andhra Pradesh, India – 522502
² Assistant Professor, Dept. of E.C.S.E Koneru Lakshmaiah Education Foundation, Vaddeswaram, Guntur, Andhra Pra-desh, India – 522502
*Corresponding author E-mail:

Abstract

As individuals are getting more astute so are the things. While the thought comes up for Smart cities there is a prerequisite for Smart squander administration. The thought of Smart Dustbin is for the Keen buildings, Colleges, Healing centers and Transport stands. The Smart Dustbin in this way thought is an improvement of ordinary dustbin by elevating it to be keen utilizing sensors. Keen dustbins is a unused thought of implementation which makes a typical dustbin shrewd utilizing ultrasonic sensors for garbage level discovery and sending message to the client overhauling the status of the canister utilizing GSM modem. TheLCD screen is utilized to show the status of the level of rubbish collected in the canisters. The LCD screen appears the status of the rubbish level. The framework puts on the buzzer when the level of trash collected crosses the set constrain. Hence this framework makes a difference to keep the city clean by advising approximately the waste levels.

Keywords: Arduino Board; GSM; IR Sensor; LCD; Line Follower; Ultrasonic Sensor.

1. Introduction

Things that are associated with Internet and some of the time these gadgets are controlled from the web is regularly called as IOT. In our framework, the Smart tidy containers are associated with the web to get the continuous data of the savvy dustbins. In the current years, there was a quick development in populace which prompts more waste transfer. So a legitimate waste administration framework is important to abstain from spreading some destructive infections. Dealing with the savvy receptacles by observing its status and in like manner taking the choice. There are different dustbins are arranged all through the city, hospitals, companies and other institutions etc. These dustbins are interfaced with microcontroller based framework with ultrasonic Sensors. The level of waste material in the junk receptacle has been recognized with the assistance of ultrasonic sensor and it will consistently impart to the microcontroller. The information has been transferred into the cloud by utilizing Wi-Module, broke down and prepared in the cloud, which exhibits the status of the Garbage level in the dustbin on the web program. With the up and coming substantial number of keen urban areas, expansive quantities of duties are additionally required to be satisfied. The prime need of a savvy way of life starts with cleanliness and cleanliness starts with dustbin. A general public will get its waste dispatched appropriately just if the dustbins are set well and gathered well. The fundamental issue in the present waste administration framework in a large portion of the Indian urban areas is the undesirable status of dustbins. In this paper we have incorporated investigation and hardware so as to make ideal changes in the regular procedure of waste gathering with the vast measure of information that is being delivered by the brilliant container systems. The development of waste over the entire city can be followed and along these lines can be observed by a solitary framework effectively and solidly. This framework can turn out to be an insurgency

for the entire urban waste administration arrangement of forthcoming keen urban areas.

2. Background research

The main aims of this project identify level of waste material and detect by using the sensors and communicated through gsm module. GUI is used to collect the information from the different selected locations. Infrared sensor used for garbage level detection.

2.1. Proposed work

The block diagram consists of ultrasonic sensor, Arduino Uno board, LCD, power supply, crystal oscillator, reset logic, Wi-Fi module. Ultrasonic sensor is utilized to identify the rubbish level in clean canister and dustbin level data go to the AT mega 328 microcontroller. LCD is yield device.Lcd show the rubbish level in dustbin in cm. Wi-Fi module ESP8266 is utilized to transfer the dustbin level to the cloud. ATmega328 microcontroller is fundamental port in the venture, every one of the sensors like ultrasonic and Wi-Fi module associated with the microcontroller. Thing Speak gives the different number of administrations who are focused to build the IOT applications. It offers the abilities of real-time information gathering, imagining the gathered information as outlines.



Copyright © 2018 L. Navya Teja et al. This is an open access article distributed under the <u>Creative Commons Attribution License</u>, which permits unrestricted use, distribution, and reproduction in any medium, provided the original work is properly cited.

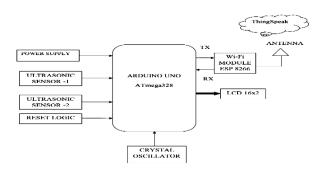


Fig. 1: Architecture of Smart Dust Bin.

3. Hardware requirements

The hardware Requirements for the system are as follows: Power supply, Arduino, ultra-sonic sensor HC-SR04, Buzzer, LCD, Wi-Fi.

3.1. Power supply

It is the primary requirement for the work. For this 12v-0- 12v secondary transformer is used. The power supply we are using is 5v.Regulated output is 5v and it is composed by utilizing 7805 positive voltage controller. This is 3pin voltage regulator, deliver current up to 800milliamps.the components used for rectification is called rectifier. Rectification is a process an alternating current or voltage into uni-directional one. The components used for the Power supply are: capacitors, diodes, Stepdowntransformerof30v.

3.2. Arduino UNO

Arduino Uno could be a microcontroller board in lightweight of the ATmega328P. it's fourteen advanced information (of that half-dozen will be used as PWM yields), half-dozen straightforward sources of information, a sixteen megahertz quartz jewelry, a USB association, an influence with jack, associate with ICSP header and a reset catch. It contains everything expected to assist the microcontroller; simply connected to a laptop with a USB link or power it with associate Analog Converter-to-Digital Converter instrumentality or battery to start.




Fig. 2: Arduino Uno.

3.2.1. Ultrasonic sensor HC-SR04

It is used to determine the distance between sensors, ultrasonic is the sound beyond 20 KHz, which has frequency above the human hearing. Ultrasonic transmitter radiated a ultrasonic wave one way, ultrasonic spread in air and at whatever point the protest is en route it comes back to the first position. Ultrasonic spread speed is 340m/sec recognizable all around. The run the show of ultrasonic partition estimation utilized the certainly known discuss spreading speed. Partition among transmitter and catch as per time and speed. Run the show of ultrasonic partition estimation is same with radar.

3.3. Ultrasonic distance measuring principle

Ultrasonic transmitter radiated a ultrasonic wave one way, ultrasonic spread in air and at whatever point the protest is en route it comes back to the first position. Ultrasonic spread speed is 340m/sec discernible all around. The run the show of ultrasonic division estimation utilized the certainly known discuss spreading speed. Partition among transmitter and catch as per time and speed. Run the show of ultrasonic division estimation is same with radar. Partition estimation is communicated as L=C*T in which L is measured partition, T is talking to time, C is Ultrasonic spreading speed.




FIG. 3: Ultrasonic Sensor HC-SR04.

3.4. Buzzer

Bell is an electronic flagging gadget for the most part utilized as a part of vehicles and family machines. It for the most part comprises of different switches or sensors related with a control unit which figures out which capture was pushed or a pre-set time which has slipped by, and illuminates a light on the control board, and sounds cautioning as a steady constant steady Consistent beeping sound. At to begin with this contraption depended on an electromechanical system which was unclear to an electric ringer without the metal.



Fig. 4: Buzzer.

3.5. LCD

LCD is electronic display which is used in many applications.LCD stands for Liquid Crystal Display. Different types of LCD are available based on the applications we have to select LCD. Most frequently used is 16x2 LCD where 16 represents columns and 2 represents rows or lines. The main reason to choose the LCD are: decling the prices of LCD, ease of programing for characters and graphics, ability to display numbers, charcters and graphics.

LCD consist of 3 power pins,3 control pins and data pins. Each character in LCD consists of 5x7 matrixes. The main function depends upon the control pins they are RS (register select), R/W(Read/write),enable(EN),LCD consists of 2 registers i.e. Command and data register. By selecting the RS pin, we can use either command or data register. In LCD we have some predefined commands to be used. The data to be displayed is basically character as the micro controller do not understand characters it converts the characters into ASCII.

LCD's consist of both properties of liquids and crystals. They have a temperature extend inside which the particles are nearly portable as they would be in fluid, but are assembled together in an requested shape comparative to gem LCD's are mostly used in watches, caluculators etc.



3.6. Wi-Fi module ESP 8266

Wi-Fi serial handset module, based on ESP8266 SoC. The SOC has Coordinates TCP/IP convention stack ESP8266 is a exceedingly coordinates chip planned for the needs of a unused associated world. It offers a total and self-contained Wi-Fi organizing arrangement solution arrangement permitting it to either have the application or to offload all Wi-Fi organizing capacities from another application processor.

ESP8266 has effective on-board preparing and capacity capabilities that permit it to be coordinates with the sensors and other application particular gadgets through its GPIOs with negligible improvement up-front and negligible stacking amid runtime. Its tall degree of on-chip integration permits for negligible outside circuitry, and the whole arrangement, counting front-end module, is planned to possess negligible PCB range.

4. Software implementation

4.1. Aurduino IDE

The Arduino Coordinates Advancement Environment - or Arduino Program (IDE) - contains a word processor for making code, a message zone, a substance comfort, a toolbar with gets for normal limits and a development of menus. It accomplices with the Arduino and Genuino equipment to trade programs and conversation with them. Endeavors made utilizing Arduino Program (IDE) is called graphs. These depictions are shaped in the word processor furthermore, are saved with the report development .ino. The editorial manager has features for cutting/staying and for looking/supplanting substance. The message zone gives input while sparing and trading and besides demonstrates botches. The comfort demonstrates substance surrender by the Arduino Computer program (IDE), counting total botch messages and other information. The base right hand corner of the window outlines the masterminded board and serial harbor. The toolbar gets engage you to check and trade programs, make, open, and additional portrays, and open the serial screen.

4.2. Thing speak apps

Thing Speak gives applications that enable us to a less demanding incorporation with the web administrations, interpersonal organizations and different APIs. The following are a portion of the applications gave by Thing Speak:

Thing Tweet - This enables you to present messages on twitter by means of Thing Speak. This is a Twitter Proxy which re-directs your presents on twitter.

Thing HTTP - This enables you to interface with web administrations and backings GET, PUT, POST and DELETE strategies for HTTP.

Tweet Control - Using this, you can screen your Twitter sustains for a particular catchphrase and after that procedure the demand. Once the particular watchword is found in the twitter channel, you would then be able to utilize Thing HTTP to interface with an alternate web benefit or execute a particular activity.

Respond - Send a tweet or trigger a Thing HTTP ask for when the Channel meets a specific condition.

Argue - Use this application to line up orders and after that enable a gadget to follow up on these lined orders.

Time control - Using this application, we can do a Thing Tweet, Thing HTTP or a Talk Back at a predefined time later on. We can likewise utilize this to enable these activities to occur at a predefined time consistently.

ThingSpeak enables us to make the ThingSpeak applications as modules utilizing HTML, CSS and JavaScript which we can insert inside a site or inside our Thing Speak channel.



Fig. 6: Thing Speak.

5. Experimental results and conclusion

The accompanying is acquired from this work are:

Waste Level recognition inside the dustbin, Transmit the data remotely to concerned, the information can be gotten to whenever and from anyplace the ongoing information transmission and access avoids the floods of Dustbins.

This IOT based waste administration is exceptionally helpful for shrewd urban areas in various perspectives. In urban communities there are numerous dustbins situated in different spots, when it is overflown the concerned experts did not get any data about it. By this task the issue arrangement is outlined in such way that it will give finish points of interest of the dustbin situated in the diverse territories all through the city. The concerned expert can get to the data from anyplace and whenever. In like manner they can take the choice on this quickly.




Fig. 7: Arduino Board Interfacing with LCD.

LCD is utilized to show the level of dustbin in cmts, AT mega miniaturized scale controller is a key port in the wander, used to interface the Wi-Fi, ultrasonic sensors and so forth.



Fig. 8: Filled Smart Dustbins.

With the assistance of ultrasonic sensors it can demonstrate the waste Level from the most extreme tallness in LCD show.



Fig. 9: Filled Smart Bins with LCD Display.

According to the quantity of receptacles are available the ultrasonic sensor are associated with the upper piece of bins. LCD is utilized to show the level of waste filled. Ultra-sonic sensors are utilized to distinguish the level of the dustbins.

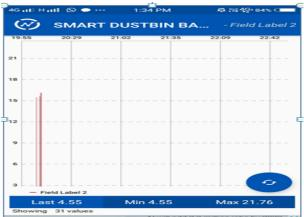


Fig. 10: Graph in Thing Speak App of Filled Dustbin Bin.

Thing Speak is a stage giving different administrations solely focused to building IoT applications. It offers the abilities of real-time information gathering, envisioning the gathered information as outlines.

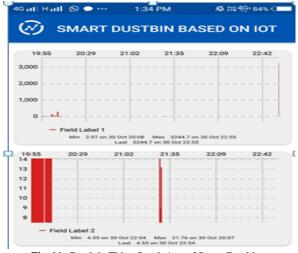


Fig. 11: Graph in Thing Speak App of Smart Dustbins.

In this figure charts demonstrates the levels of junk filled in the thing talk application. Thing Speak gives applications that empower us to a less requesting joining with the web organizations and distinctive APIs.

Acknowledgment

We express our sincere thankfulness to our project guide Ms.K.Bharathi for his successful guidance to our project. Without her help, it would be a tough job to accomplish. We thank our guide for his encouragement throughout out period of work. We also thank our Head of the Department (ECSE) Dr.K.Raghava Rao for providing us all the necessary facilities.

References

- Parkash,Prabu V Iot Based Waste Management For Smart City(Ijarcet) Volume 4,Issue 2,February 2016 ISSN(Online): 2320-9801
- [2] www.arduino-nightly/reference/www.arduino.cc
- [3] https://thingspeak.com/
- [4] www.electrodragon.com/w/Wi07c
- [5] www.alselectro.com
- [6] https://github.com/esp8266/esp8266-wiki/wiki
- [7] http://www.esp8266.com/
- [8] http://www.seeedstudio.com/document/pdf/ESP8266%20Specifications(Chinese).pdf
- [9] http://www.handsontec.com
- [10] www.Elecfreaks.com