International Journal of Engineering & Technology, 7 (2.33) (2018) 771-774



## **International Journal of Engineering & Technology**

Website: www.sciencepubco.com/index.php/IJET



Research paper

# Patient monitoring system using power line carrier communication

R. NiranjanKumar 1\*,G. Praveen Kumar 2, S. Nirmal Kumar 2, V. Vibin 2

<sup>1</sup>Assistant Professor EEE Department
<sup>2</sup> UG Scholar EEE Department
\*Corresponding author E-mail: niranjankumar@veltechengg.com.

#### **Abstract**

Detection of changes due to movement in a real time video is very important tool. Patient movement & monitoring system is a system that is used to detect movement changes in patient. Those changes may be either abnormal behavior or unusual changes made by the patient in the absence of doctor. This paper presents the method of patient movement monitoring system for those patients that are taking medical treatment in both local and foreign hospitals with the help of frames comparison approach. In this project flex sensors are fixed in two hands of the patient when there is any movement in hands the sensor send information to the doctors by wireless communication. Glass setup with eye ball sensor is fixed in the patient's eye when any motions in the eye the sensor sense the value and send information to the doctor. Mems is used to find the patients leg movement and all the information is wirelessly transferred through PLC communication module and monitored in PC. Heartbeat and the temperature sensors are used to find the heart rate and the temperature of the patient.

**Keywords**: Carrier Spread Multiple Spectrum; Ethernet Card; Orthogonal Frequency Division Multiplexing; PLC-Power Line Communication Carrier; Spread Spectrum.

#### 1. Introduction

PLC Broadband innovation is equipped for transmitting information by means of the electrical supply system, and in this way can expand a current neighborhood or offer a current Internet association through electric attachments with the establishment of particular units. The guideline of PLC comprises in superimposing a high recurrence flag (1.6 to 30Mhz) at low vitality levels over the 50 Hz electrical flag. This second flag is transmitted by means of the power foundation and can be gotten and decoded remotely. Hence flag is gotten by any PLC collector situated on a similar stage. A coordinated coupler at the PLC recipient section focuses wipes out low recurrence segments before the flag is dealt with.

#### 2. Literature review

[1] Kai Ishida, Minoru Hirose, EisukeHanada, "Investigation of Interference with Medical Devices by Power Line communication to promote its safe introduction to the clinical setting", L. Med Syst,Vol.31,pp.219-213,2016

No interference by the electric field radiated from PLC modem was observed on any of the subject medical devices; although artifact noise was observed on two pieces of ultrasonic diagnostic equipment when their power was supplied from an outlet between the master and terminal PLC modem and when the operator held the probe. This type of malfunction can be ones for PLC

[2]Precoding Method for Broadband PLC MIMO System of Eliminating Interference: Jingxue Ran1 and Yufei Cao2 1Centre of Data, MinZu University of China, Beijing, 100081, China 2Information engineering college, MinZu University of China,

Beijing, 100081, China 1ranjingxue@vip.163.com, 2cyf1058@163.com

By using multiple input multiple output channel state information, the sender with the method of block diagonalization, eliminate the interference between the channel, so as to improve the capacity of broadband power line carrier system, at the same time reduce the bit error rate of the system. It improves the drying ratio, thus improve the maximum mutual information of the system and reduce the bit error performance of the system.

[3] Application research of the power line carrier communication multiband based on G3 technology - Ping Hu, Shi Peng, Rong Lin, Yong Liu – 19-21-November 2016

Due to operating frequency limit, communication failure occurs when applied to complex medium voltage networks. Hence PLC with G3 technology is used which provides bandwidth between 7.6khz-10Mhz which improves reliability and accuracy. The attenuation of signals and distortion are met within the standards and thus provides good stability to the device.

#### 3. Transmission channel

The electrical framework cabling wasn't endeavored to learn in case it may transport high repeat (HF) signals. One ought to in like manner inspect the goals of this medium to avow sensible transmission of HF signals while not aggravating close contraptions, nor moving frequencies inside 1-30Mhz, bound frequencies of this band being held for the military or the radio. This should be thought about keeping in mind the end goal to supply enough information measure for the end customer. Thusly the issue develops of confining the limit anticipated that would transmit adapting however making, adequately certain information measure, and obliging the results of disturbance and bowing out on the town.



The plan: a mix of the most grounded signal possible and a perfect coupling between the PLC sort out and the electrical supply organize. There are two coupling methods: parallel capacitive coupling on the electrical framework or inductive coupling using an inside. For interior(indoor) foundations, the electrical wonder coupling is that the default once on interface PLC instrumentation to the electrical connection, the issue in this way only rises for outside foundations that zone unit way additionally created to put in.

#### 3.1. Data modulation technologies

The primary test of PLCs is "acquiring" a data measure with a low transmission levels, wherever transmission powers limited on the capacity line or a treatment of the premier intense potential flag to beat the confinement on transmission levels. In current arrangements, two kinds of balance are utilized: ofdm(orthogonal recurrence division multiplexing) and spread range regulation.

The above figure demonstrates superimposing of signs where information is transmitted alongside voltage motion inside the given recurrence




Fig. 1: Superimposing of Signals

#### 3.2. Orthogonal frequency division multiplexing OFDM

Transmission innovation is anticipated on co-occuring transmission on n recurrence groups (2-30Mhz) with N bearer per band. The flag is shared between the transporters. The working frequencies zone unit picked in advance with rules others zone unit "spread out" with the work of code. The flag is transmitted at a sufficiently high data measure level at that point connected onto numerous frequencies in the meantime. In the event that one among these abatements the flag are transmitted regardless as a result of the co-occuring transmission. The OFDM flag range gives ideal utilization the apportioned band an owing to the orthogonality of the sub transporters NB: this balance was picked by the Homeplug advisory group, so all Homeplug normal place instrumentation utilizes OFDM regulation. This adjustment is furthermore utilized in remote WiFi(802.11a) transmissions.

#### 3.3. Spread spectrum modulation

The rule behind Spread Spectrum adjustment comprises in "spreading out" information over a waveband a ton of more extensive than the band extremely required, with the point of checking the obstruction signs and contortion caused by proliferation: the flag converges with the commotion. The flag is encoded separately, one code is named to each client that is then decoded once it achieves its goal. Spreading is guaranteed by applying a pseudoirregular flag known as a spreading code. The gathering of this flag is viewed as clamor if the recipient doesn't comprehend the code, in light of the fact that the flag is transmitted at a lower level than the commotion, the data measure is low. Spread range regulation is so advanced to balance clamor, lessening the outcomes caused by commotion. CDMA Code Division Multiple Access tweak might be an assortment of spread range regulation utilized in some PLC arrangements. While portraying the arranged existing arrangements it is seen that the arrangements that utilization unfurl range balance have a tendency to be thin data measure applications, though exclusively those arrangements abuse OFDM to this point are believed to broaden data measure.

The above figure shows data being transmitted along with voltage signal within given frequency limit where values and data beyond the limit is not transferred and neglected as noise.

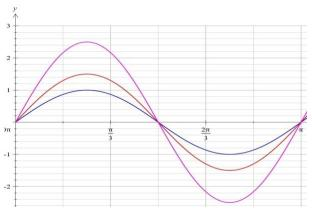


Fig. 2: Transmission Waveform.

#### 3.4. Indoor architecture

Home plug is the PLC reply to business utilized nowadays for indoor establishments, these are the best to extend space inside neighborhood utilizing region system and sharing existing broadband net access, in the primary for local or little business use, with straight forward establishment. PLC units once in a while run with an electrical attachment. Least requirements for Indoor PLC establishment are only a PC with either relate LAN card or a USB port retribution on the model. Check for the supply of drivers for particular agent frameworks (for USB adaptations).

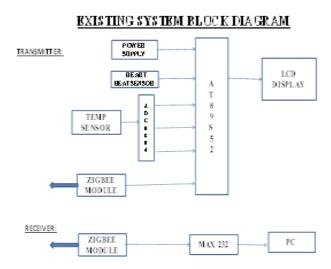
- Setting up an Ethernet unit is like establishment for a nearby Ethernet link arrange.
- Setting up a USB unit is finished utilizing the provided drivers, a virtual system connector is then arranged simply like an Ethernet neighborhood connector.

At the electrical level, the establishment doesn't influence any issues inside a lodging behind a solitary stage current meter to that degree on the grounds that the connectors interface on to the electrical attachments. On the contrary hand establishment is an extra confused for monster structures than it's for homes, with a threestage entrance reason and fluctuated meters, or in goliath structures like resources, healing facilities or body structures. The putting in of a "wide zone" PLC determination needs an overlay capacity set: involvement in electrical give system and PC organizing, in addition in light of the fact that the utilization of equipment totally not the same as the house plug units sold for the indoor market. The boundless determination by and by at a bargain, home fitting component a hypothetical data measure of 14Mbps. Distinctive arrangements conjointly exist with data measure beginning from 2Mbps to 45Mbps. A 100Mbps determination has been research facility tried. Genuine data transfer capacities zone unit lessened by the overhead required for administration of the framework. However the out there transmission capacities territory unit sufficient for the greater part of residential applications taking the houseplug rate of 14Mbps as a partner degree illustra-

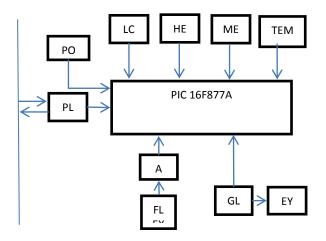
#### 4. Existing system

This analysis work is inconceivably valuable for essential patients like extreme lethargic patients, substance examination patients and for individuals who were on bed for a broadened sum. Because of in these conditions, a minor development done by the patient is distinguished that assumes a critical part in their treatment. In more seasoned frameworks there are no methods to locate the patient's development and it's awfully grave to watch them by abuse manual power exclusively. Presently utilizing sensors we can without much of a stretch screen the patient's development. At

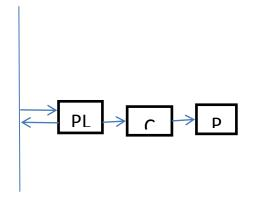
introduce, it is finished utilizing remote correspondence strategies, for example, zigbee, wifi, Bluetooth etc.



#### 5. Proposed system



In this system the patient observing procedure prompts a very helpful undertaking. In this task flex sensors are settled in two hands of the patient when there is any development in hands the sensor send data to the specialists by remote correspondence. Glass setup with eye ball sensor is settled in the patient's eye when any movements in the eye the sensor sense the esteem and send data to the specialist. Mems is utilized to discover the patients leg development and all the data is remotely exchanged through PLC Modem and checked in PC .Heartbeat and the temperature sensors are utilized to locate the patient's heart beat and the temperature. These sensors give the data through a plcc electronic hardware by means of the conductor that is gotten and no more beneficiary segment through a same plcc electronic gear inside the work-station.



#### 6. Hardware and software design

A PIC microcontroller PIC16F877A that fills in as the general microcontroller. Temperature sensor LM385 to locate the temperature varieties inside the body. Pulse sensor LM358 to experience the measure of heart pulsates every moment. MEMS(Micro Electrical Mechanincal Systems) gadget ADXL335 to experience the moment developments over the legs. Flex sensors SEN08606 to locate the development made by the hands. Glass setup with eyeball sensor to locate the development made of the consideration. PLCC KQ330 one for transmitter and another for recipient at each complete of the correspondence. 230V/12V stage down electrical sensor the scale back the voltage to the coveted level for the activity of the considerable number of sensors and distinctive supplies associated.

#### 7. Result

These give remedy estimations and learning of the patients with most reduced dangers of obstruction and blunders when contrasted with remote correspondence like WiFi, zigbee, Bluetooth that highlights a confined differ of correspondence length. The speed of the exchange of data is good to remote correspondence however shifts at interim time length of little seconds just if there should be an occurrence of a citinic radiation associated types of gear.

### 8. Conclusion

Thus, the previously mentioned proposed framework is anything but difficult to introduce without bringing about any extra cost and does not acquire information misfortune when contrasted with remote correspondence which likewise has a constraint over the scope of separation it covers. These issues are overwhelmed by the previously mentioned proposed framework hence bringing about a protected and dependable high information rate, less cost control line transporter correspondence with expanded versatility and expandability.

#### References

- [1] Kai Ishida, Minoru Hirose, EisukeHanada, "Investigation of Interference with Medical Devices by Power Line communication to promote its safe introduction to the clinical setting", L. Med Syst, Vol. 31, pp. 219-213, 2016
- [2] Ordinance For Radio act(in Japanese)
- [3] E. Hanada, S. Itogo, K.Takano and K. Kudou, "Investication of the Quality of Hospital Electric Power supply and the Tolerance of medical Electric Devices to Voltage Dips,"L.MedSyst, Vol 31. PP.219-213.2016
- [4] E.Hanada, T.Kudou and S.tsumoto, "Installation of secure, Always Available Wireless LAN System as a Components of the Hospital communication infrastructure," J.Med, Syst, Vol 37.PP.9939.2017.

- [5] T.Shinbo,M.Miyazaki,M.Hirose,K.kokubo and H.kobayashi"Effects of power line communication System on medical equipment, "IFMBE,Proceeding,Vol25,pp547-549,2017.
- [6] Precoding Method for Broadband PLC MIMO System of Eliminating Interference:
- [7] Jingxue Ran1 and Yufei Cao2 1Centre of Data, MinZu University of China, Beijing, 100081, China 2Information engineering college, MinZu University of China.
- [8] Application research of the power line carrier communication multiband based on G3 technology - Ping Hu, Shi Peng, Rong Lin, Yong Liu – 19-21-November 2016
- [9] Soy,D. Nordell, and S. S. Venkata, "Lines of communication," IEEE Power Energy Mag., vol. 9, no. 5, pp. 65–73, Sep./Oct. 2011.
  [10] D.W.Rieken and M. R. Walker II, "Distance Effects in Low-
- [10] D.W.Rieken and M. R. Walker II, "Distance Effects in Low-Frequency Power Line Communications", presented atIEEE ISPLC 2010: 14th IEEE InternationalSymposium on Power Line Communications and its Applications, Mar. 2010.
- [11] K.Razazian et al., "G3-PLC Specification for Powerline Communication: Overview, System Simulation and Field Trial Results", presented at IEEE ISPLC 2010: 14th IEEE International Symposium on Power Line Communications and its Applications, Mar. 2010.
- [12] Lasciandare et al., "STarGRID TM: the first industrial system on chip platform full PRIME compliant", presented at IEEE ISPLC 2010: 14th IEEE International Symposium on Power Line Communications and its Applications, Mar. 2010.
- [13] L. Yang and C. Feng, "Design of Traffic Lights Controlling System Based on PLC and Configuration Technology", presented at MINES 09 International conference on multimedia information networking and security, Nov 2009.
- networking and security, Nov 2009.

  [14] A.Sendin et al., "Strategies for PLC Signal Injection in Electricity Distribution Grid Transformers", presented at IEEE ISPLC 2011: 15th IEEE International Symposium on Power Line Communications and its Applications, Apr. 2011.
- [15] Kim, B. Varadarajam, A. Dabak. "Performance Analysis and Enhancement of Narrowband OFDM Powerline Communications Systems". IEEE 2010.